



2024-25 Challenge Overview

https://www.futureengineers.org/nasatechrise





The Challenge

NASA is calling on middle and high school students to join the fourth NASA TechRise Student Challenge, which invites students teams to submit experiment ideas to fly on a high-altitude balloon.

Students in sixth to 12th grades at a U.S. public, private, or charter school – including those in U.S. territories – you are challenged to team up with your schoolmates to design an experiment under the guidance of an educator.

The high-altitude balloon will offer approximately four - eight hours of flight time at approximately 70,000-95,000 feet and exposure to Earth's atmosphere, high-altitude radiation, and perspective views of our planet.

The NASA TechRise contest offers participants hands-on insight into the payload design and suborbital flight test process, with the goal of inspiring a deeper understanding of space exploration, Earth observation, coding, electronics, and the value of test data.







Prizes

60 winners will be selected to build their payload. The prize package consists of:

- \$1,500 to build the experiment
- A flight box in which to build the experiment
- An assigned spot to test the experiment on a high-altitude balloon
- Technical support from Future Engineers advisors when building the experiment







Watch the Challenge Video!

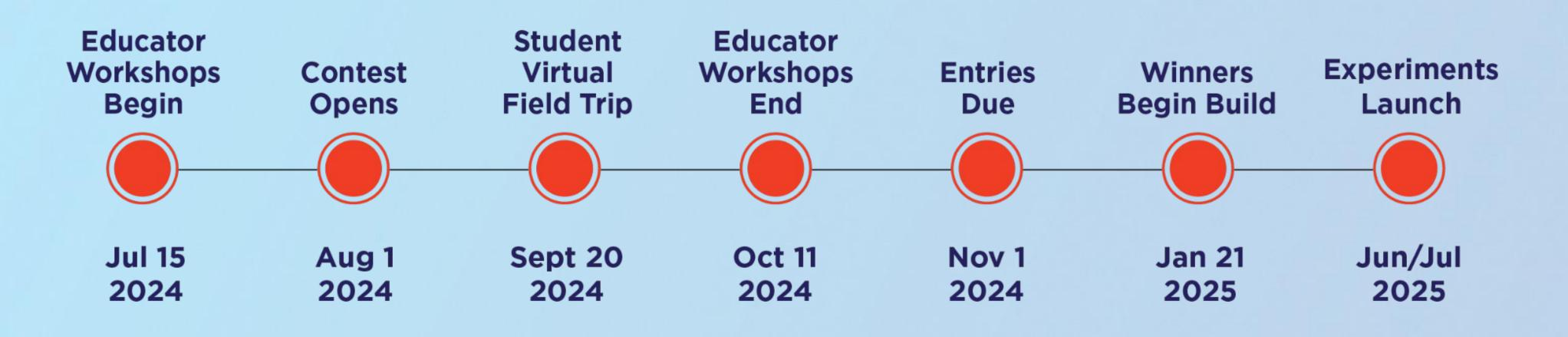








Challenge Timeline









Regions

Teams will compete within their state or territory









Steps to Enter

STEP 1: FORM A TEAM

Your team needs to have at least 4 students and one educator/teacher.

STEP 2: REVIEW PROPOSAL TEMPLATE AND GUIDE

Your entry needs to be a written proposal that describes your experiment. It's important to review both the proposal template and guide to understand the requirements.

STEP 3: LEARN ABOUT BALLOONS

Watch the NASA TechRise Student Challenge high-altitude balloon video and review the balloon brainstorming slide deck and design guidelines to learn about the conditions in Earth's atmosphere and the types of data that can be collected at approximately 70,000 - 95,000 feet.

STEP 4: PLAN YOUR EXPERIMENT

Use the high-altitude balloon brainstorming and components design resources to explore experiment ideas and consider how to build your idea.

STEP 5: SUBMIT YOUR PROPOSAL

Once your proposal is done, save it as a PDF so that the team leader (educator/teacher) can submit it online.



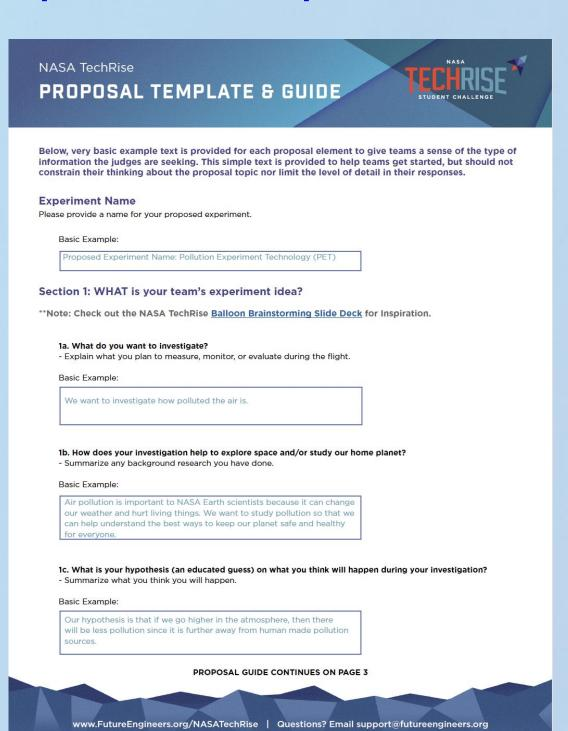




Proposal Template & Guide

Write up the experiment idea using the Proposal Template & Guide

PROPOSAL TEMPLATE & GUIDE Your team's entry must be a proposal submitted as a PDF (max 20 MB). Please review the template and guide below to develop your proposal. DO NOT include personally identifiable information such as school names, team member first & last names, photos of people, or other identifiable information in your proposal. However, mentioning names of significant figures (i.e., an astronaut) is okay if it helps explain your entry. All other names will be redacted. Once written, the team lead (teacher or school employee) can submit the proposal on the challenge website. Per the NASA TechRise Challenge Rules, your team's proposal must be an original creation that has not been previously submitted for or selected as a winner in a promotion or competition of any type. Team leads can submit an unlimited number of proposals. All entries will be judged using the following criteria: 40 Points: Impact - To what extent does the submission demonstrate a positive impact on the team's education. providing an opportunity for the team to gain new STEM-related skills? 20 Points: Connection - How connected is the submission to NASA's mission to explore the unknown in air and space, innovate for the benefit of humanity, and inspire the world through discovery? 20 Points: Alignment- How well does the proposed design of the experiment support the team's hypothesis. 20 Points: Design - How well does the submission meet the design guidelines? 10 Bonus Points for Title 1 Schools PROPOSAL TEMPLATE To develop your NASA TechRise proposal, please use one of the following templates and follow the guide below. Download the fillable PDF template HERE Download the MSWord template HERE Download the Google Docs template HERE **Note - You are welcome to recreate the template so long as your proposal includes all of the required sections and meets the required font and margin guidelines listed below..* PROPOSAL GUIDE Proposal Narrative: Pages 1-3 The proposal narrative should be written by STUDENTS. The proposal may not exceed 3 pages and should be formatted using 11-point Times New Roman font, single-spaced, with 1-inch margins. The proposal narrative must include an experiment name and the three sections below. DO NOT include hyperlinks to additional proposal information, files, or websites you have developed. This is beyond the 3-page limit. All links will be removed prior to judging. Citations, however, are acceptable. PROPOSAL GUIDE CONTINUES ON PAGE 2









Design Guidelines

Review the <u>Balloon Design Guidelines</u> before submitting your proposal. A few examples include...

- Your experiment idea must be realistic so that it can be built within ~4 months
- Your experiment must fit in a 4 inches x 4 inches x 8 inches box.
- Balloon experiments, including the flight box, screws, electronics, and all components inside, can weigh no more than 1 kilogram (2.2 pounds).

High-Altitude Balloon Experiment 2024-25 DESIGN GUIDELINES



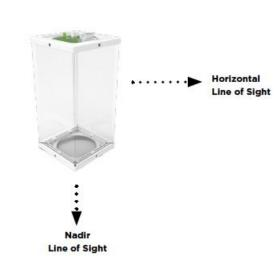
Below are guidelines to reference when developing your balloon experiment proposal. We encourage participation first and foremost - so remember that you won't be disqualified if your entry doesn't comply with every guideline. But if you do - your entry will score higher! In addition to these design guidelines, you are invited to also review the World View Tech Sheet for more information.

Experiment Cost and Timeline

When preparing your proposal, keep in mind that all purchased components to build your proposed experiment **should not exceed a total cost of \$1,500**. The judges are not requesting a budget, nor will any team be disqualified based on cost. Still, proposals that require additional funding or outside sponsorship beyond the \$1,500 prize value will score lower. Additionally, all experiments must be feasibly completed within the challenge build period of approximately four months.

How Balloon Experiments Will Fly

A gondola frame will hang from the balloon and carry 60 TechRise experiments. All experiments will have the opportunity to sense the atmosphere and capture images in two directions: 1) nadir: looking down to Earth's surface, and 2) horizontal: looking out to the horizon. The inflated balloon will block any upward views, so there will be no zenith views. Each experiment will be attached to the gondola, plugged into the balloon's power and data source, and insulated with foam sheets cut out with holes for any cameras or sensors that may be included in each experiment. Inserts will also be placed between each experiment to insulate each flight box further.



VEHICLE FLIGHT EVENTS SENT TO EXPERIMENTS

Launch Float Terminate

VEHICLE DATA (DATA STREAM) SENT TO EXPERIMENTS

Elapsed Time
Latitude/Longitude
Altitude
Atmospheric Pressure
Course
Velocity XYZ
Temperature

Flight Summary

The balloon will launch and ascend to an altitude of approximately 70,000 - 95,000 feet (21-29 kilometers!), where it will float for approximately 4 - 8 hours. The anticipated location for the balloon flight is Southwestern US. The flight crew will target a morning launch time with the following launch conditions:

- Minimal to no cloud cover
- No rain

The experiments can collect data during the balloon's ascent up to the float altitude and during the approximate 4 - 8 hour float time. During flight, the balloon will traverse land features such as trees, fields, farms, and bodies of water (e.g., rivers, reservoirs, or lakes). At the end of the float time, power will be shut off, data collection will stop, and the experiments will parachute down to the ground.

www.FutureEngineers.org/NASATechRise | Questions? Email support@futureengineers.org







Entries Due by Nov. 1, 2024, 11:59 PM PT

- A proposal needs to be written by students and submitted by a teacher/educator. All proposals must include the following sections:
- WHAT is your team's experiment idea? What do you want to investigate? How does your investigation help to explore space and or our home planet?
- HOW do you imagine your experiment would work? What components and or technologies might you need to make it run?
- WHY do you want to propose this experiment idea? What impact will building and testing your experiment have on your school team? What new knowledge or skills would your team gain by doing this project? How is your experiment connected to NASA's mission?

